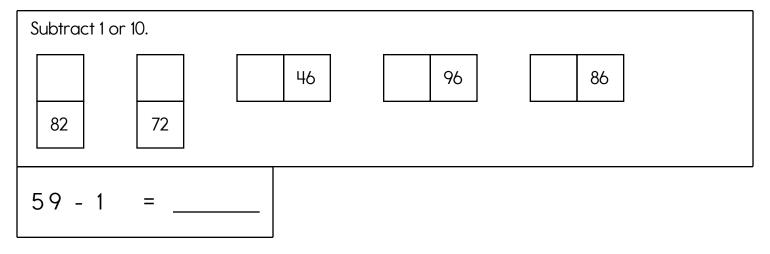
MathWorksheets.com Week of March 10


name:	Ν	ame:	
-------	---	------	--

Name:	_										_						
10 + 12 = <b>22</b>	10	6	7	10	14	4	2	2	23	10	5	3	11	4	12	12	LOOK
2 + 8 = <b>10</b>	2.	+2:	=4	9	17	15	8	8	29	15	6	19	12	1	1	15	
□ 11 + 7 =		25		21	20	12	14	6		20		+ 8 :		5	2	10	
 □ 6 + 7 = <b>13</b>	9		<b>+</b> 8		12	21	4	5	5	9	9	7	6	10	9	15	
	3	18 22	8 11	14	5	14 5	11	10 1	8	1	10	14 1	8	17 22	7	20	
2 + 2 = 4	23	23 + 7 :	14 =13	11 12	8 2	5 1	9 7	14 9	3• 8	•8 • 18	- II 6	1 12	7 5	22 10	3 15	4 14	
□ 7 + 7 = <b>1</b> 4	11	• / · 7	1		=22)	•	, 23		5	8	1	2	8	5	4	20	
□ 6 + 5 = <b>11</b>	13	, 7	14		5	7	15	, 6	15	13	27	4	10	9		13	
□ 3 + 8 = <b>11</b>	2	10	19	2	15	17	1	12	23	25	10	17	11	14	1	7	
	9	15	7	10	28	1	6	9	14	5	9	9	20	11	9	2	
<b>∐</b> 5+9=	6	10	11	19	11	24	15	22	14	4	20	11	19	16	14	1	Write operation.
10 + 9 =	22	13	11	7	12	8	17	6.	+5:	= 11	5	11	2	14	2	15	Write = sign.
<u>6 + 8 = 14</u>	6	12	12	14	18	11	7	15	13	15	5	12	12	7 -	⊦7:	=14	Circle.
=======================================	= = =	: = =	: = =	: = =	= =	= =	= =	= = :	= = :	= = =	= = =	: = =	= =	= =	= =	= = =	:======================================
<b>12 + 6 = 18</b>	7	21	4	13	11	6	10	11	4	4 -	+12 :	=16	3	9	9	17	
6 + 2 =	13	3	19	19	8	12	7	7	9	3	3	12	8	7	2	2	
6 + 4 =	3	10	19	14	6	11	3	18	17	1	1	7	11	13	11	18	
<u> </u>	5	14	6	2	9	9	9	7	10	7	2	6	10	8	15	7	
	11	18	18	11	6	3	2	4	11	12	4	6	6	28	4	4	
<b>∐</b> 3 + 2 =	8	8	20	6	3	18	2	6	7	7	6	11	2	11	14	12	
9 + 2 =	12	18	19	6	4	11	2	5	11	2	6	14	13	16	18	1	
7 + 4 =	11	22	4	7	4	16	2	20	17	16	21	2	11	14	14	10	
□ 7 + 11 =			/	$\sim$	11										4		
	16	15	(12	+6	=18)	4	12	3	7	8	11	3	7	13	11	22	
∐ 10 + 7 =	14	4	4	22	7	11	8	10	6	29	18	4	19	3	4	18	
☐ 11 + 8 =	2	18	4	17	17	29	17	16	4	3	7	4	28	18	13	12	
□ 4 + 12 = <b>16</b>	1	12	2	16	4	8	3	6	6	18	9	5	17	18	19	20	

Name: . 20 -19 +8 -14 +7 -7 -2 +2 -9 -4 -6 +1 +3 +9 -5 -6 +3 40 +39 20 -16 -1 +17



Only use a pencil to write the numbers on the blank lines. You do not need any scrap paper! Solve it in your head. If you forget a number, then start over. Cool, huh?



imagine 7 in your head	imagine 9 in your head	imagine 3 in your head	imagine 7 in your head
double it	subtract 3	add 7	add 6
	double it	double it	subtract 4
			subtract 5
Write the number.	Write the number.	Write the number.	Write the number.
A B		E F	G

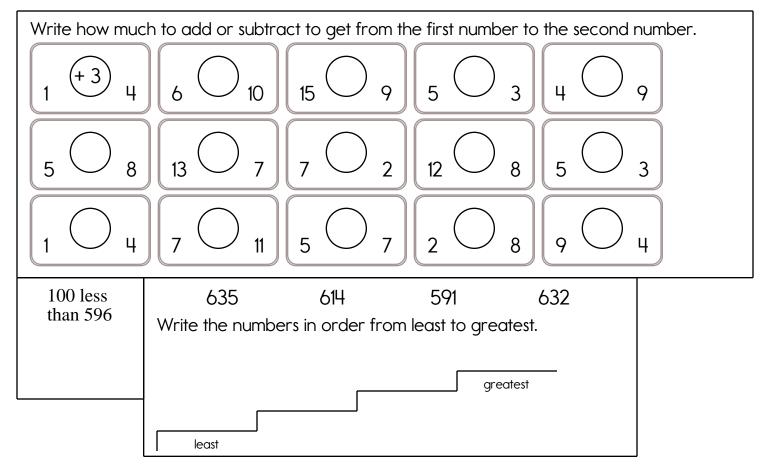
What is the sum?

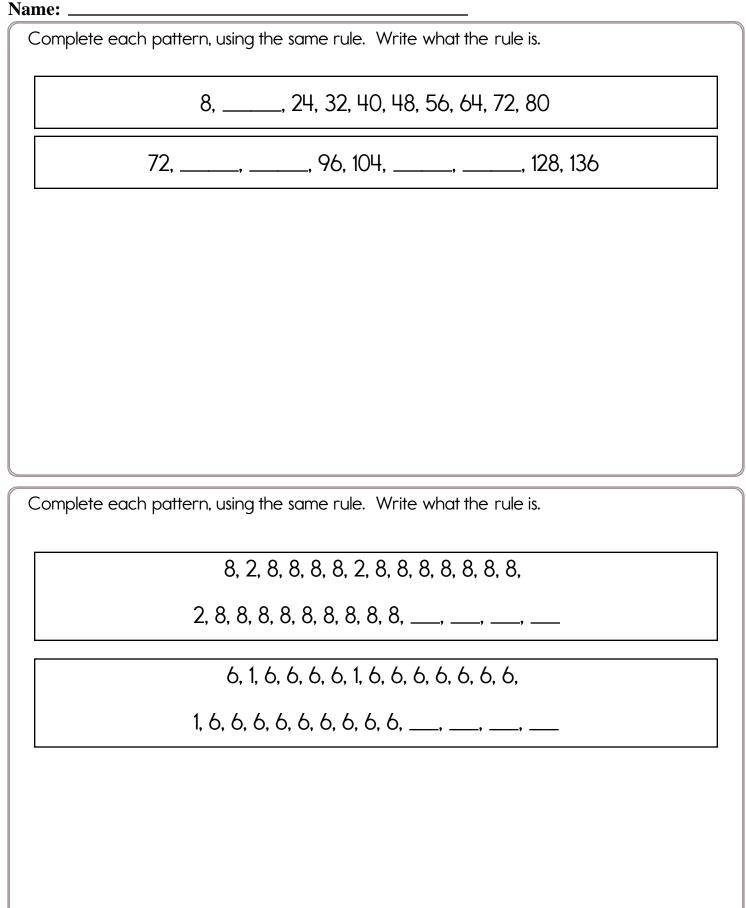
A + B + C + D + E + F + G

Wow! Great job! That's the answer, but do you know how to SPELL the number?

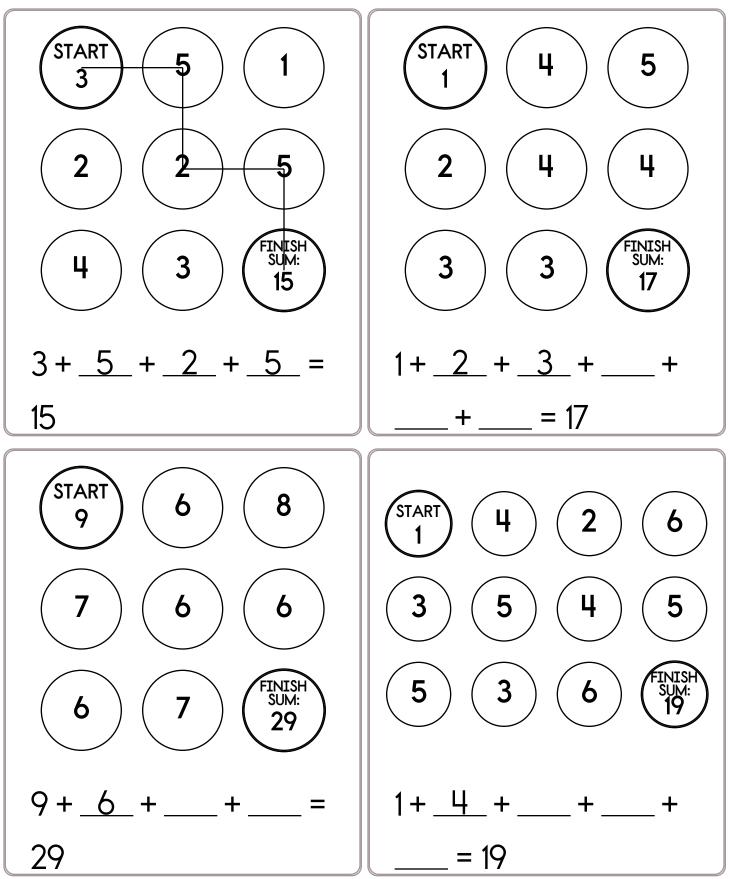
	<u>t</u>		
3 before 15	1 after 14	9 before 14	
1 before 19	4 after 16	4 before 16	
5 before 12	2 after 15	2 before 18	
8 before 11	6 after 11	6 before 13	

Name:		
Sally made 15 pumpkin pies. She sold 6 pies. How many pies were left?	April picked 8 apples. Maria picked 5 apples. How many apples did they pick in all?	Jessica made 88 muffins. Write that number in expanded form.



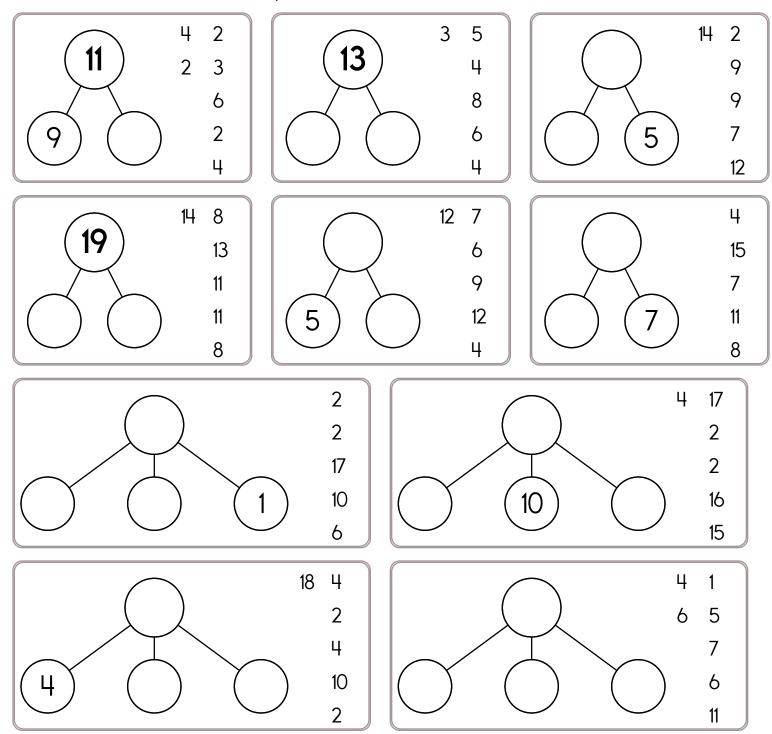


Make a path by adding up the numbers. Do not visit a circle more than once. The first one is done.



## Name: \_\_\_\_

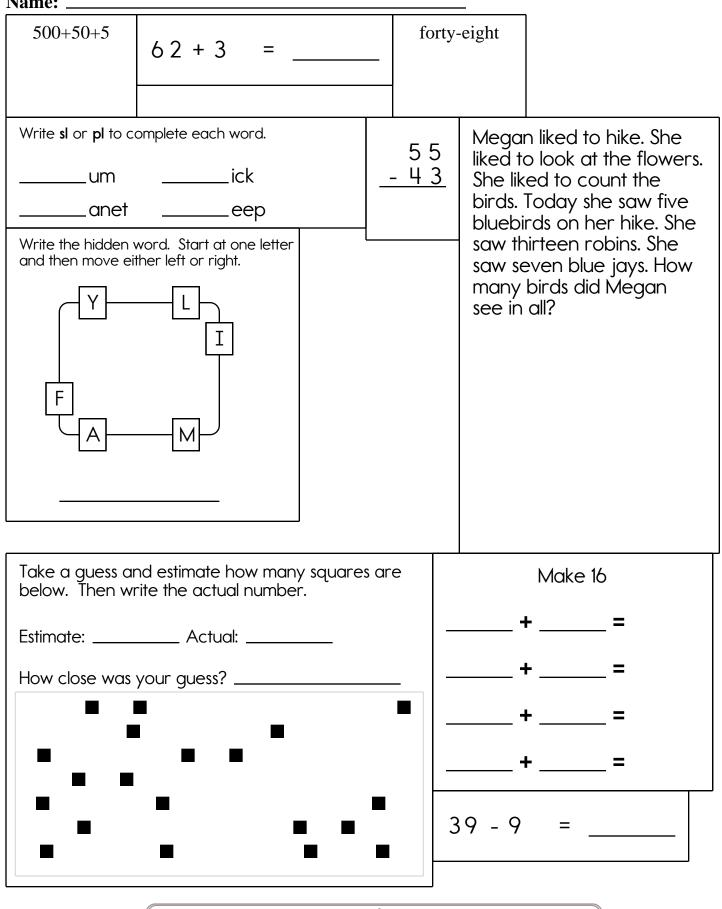
Pick from the numbers to complete each number bond.



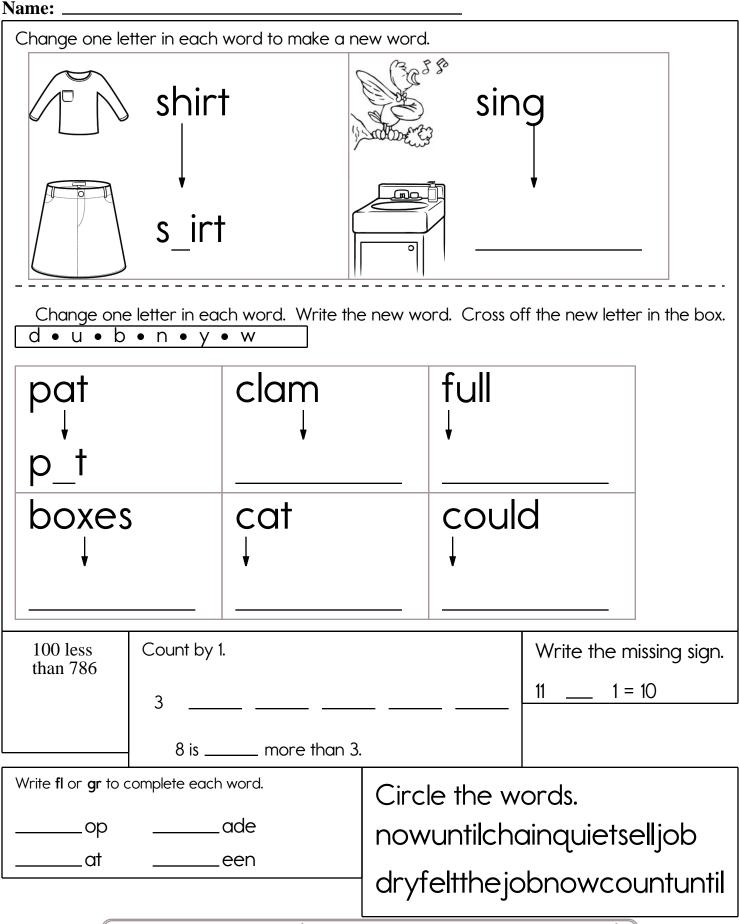
Name:					Week (	of whatch to
Hannah counted 14 stars. Wendy counted 9 stars. How many more stars did Hannah count than Wendy?	Jason hit th times. Max times. How did they hit	hit the ball	S	Dee has <sup>L</sup> has 12 gar many gar have in a	nes. How nes do th	/
You will grow bigger as you get older. Name something that will get bigger over time.	4 8 <u>+ 3 0</u>	12 <u>+15</u>				
84 47	86		43	42	6	

<u>- 73</u>	<u>- 40</u>	<u>- 31</u>	<u>- 40</u>	+ 32	7 + 2	
600+80+8	59	63	25	4	6	67
	<u>-55</u>	<u>-10</u>	<u>-14</u>	<u>- 3</u>	<u>1</u>	<u>43</u>

## Name: \_\_\_\_

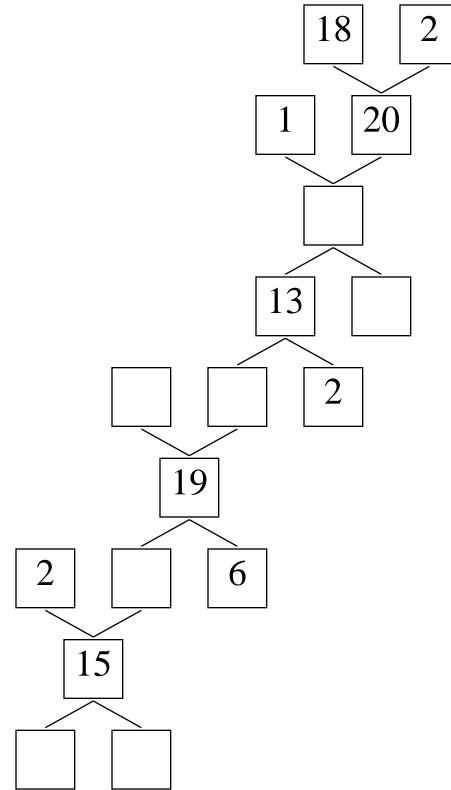


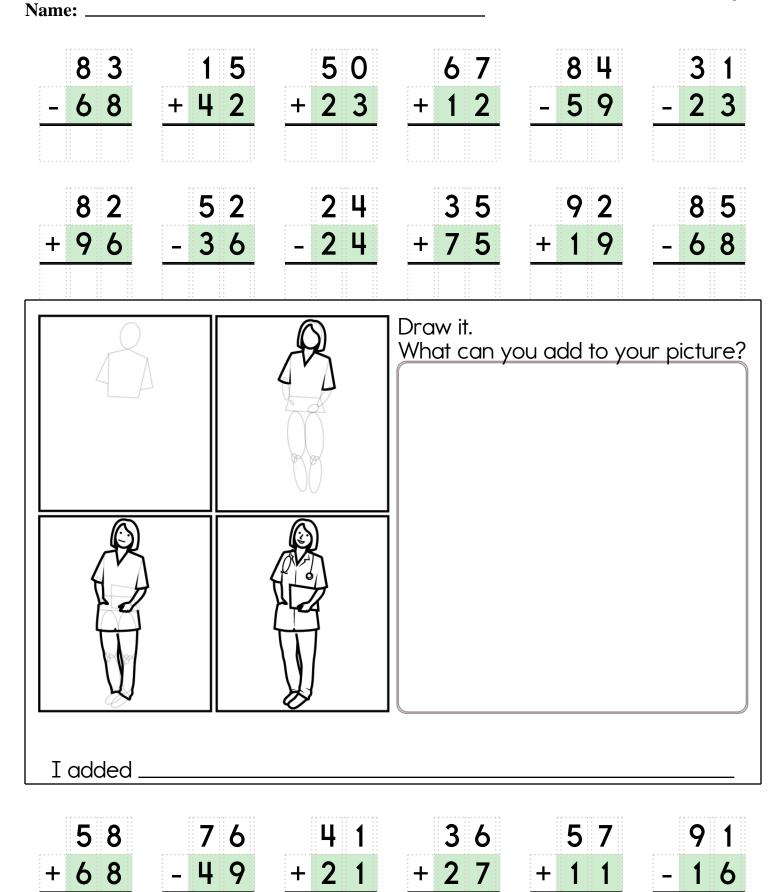
word root **son** can mean **sound** sonar, sonogram

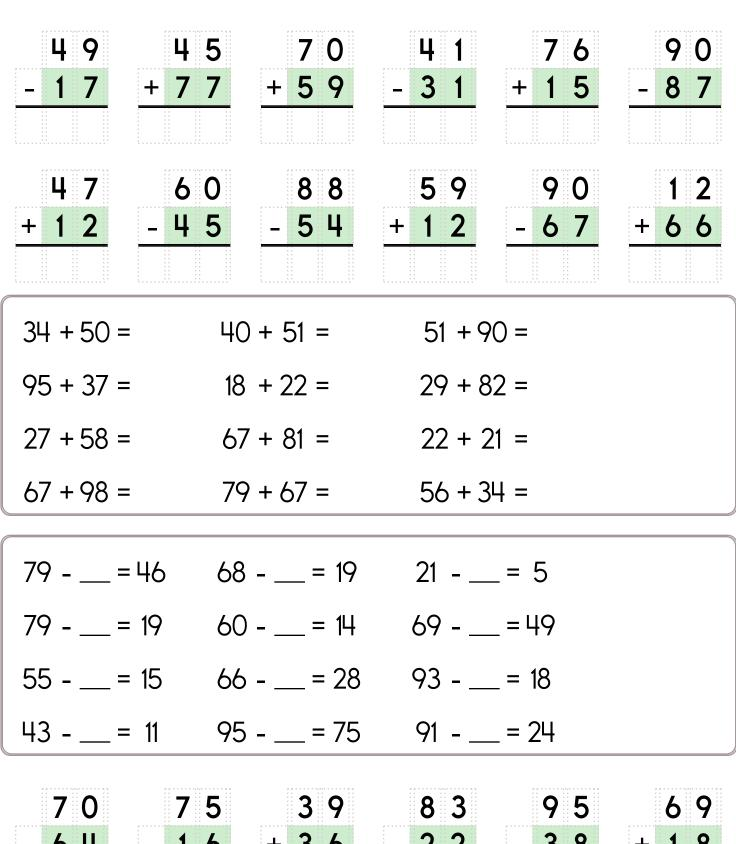


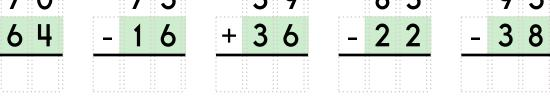
word root inter can mean between interstate, international

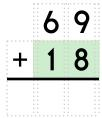
Complete the number bonds puzzle. Fill in the missing boxes with the numbers 1 through 29. You can repeat and use any of those numbers. You do not have to use all the numbers.

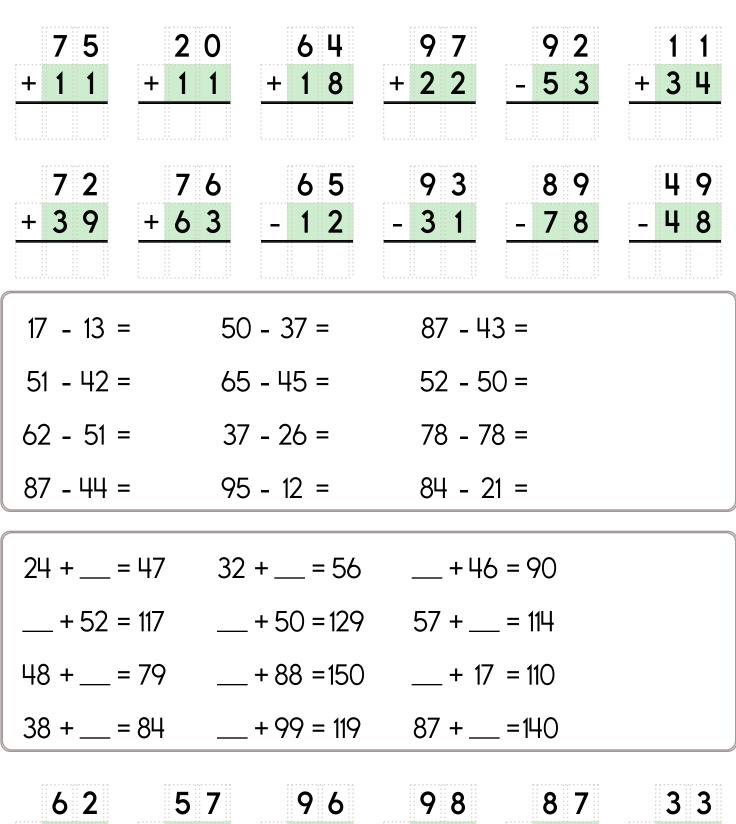








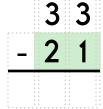




Name: \_\_\_\_

 6 2
 5 7
 9 6
 9 8
 8 7

 4 4
 + 7 7
 - 1 3
 + 9 2
 + 8 6



## Name:

